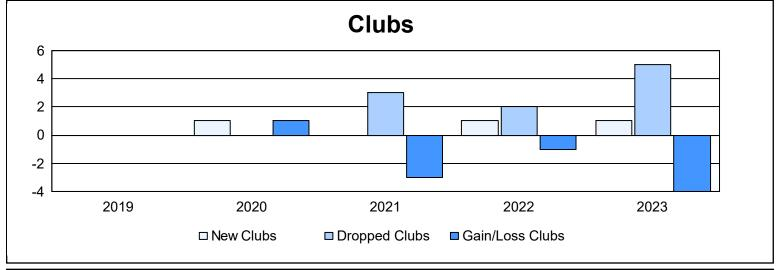
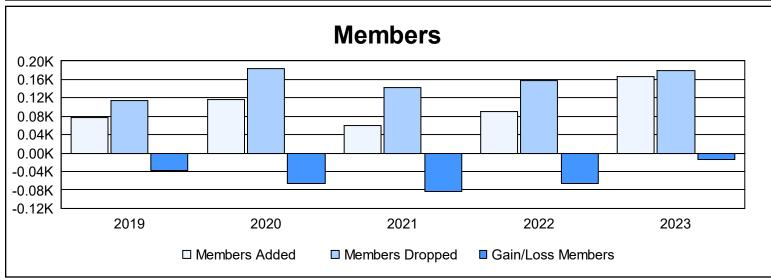
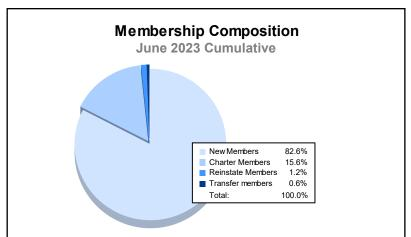
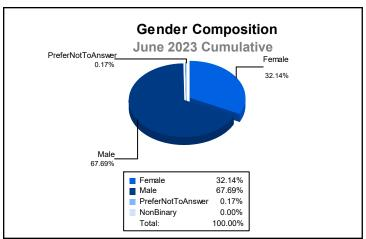
District 16 N As of June 2023 Cumulative

Year	New Clubs	Dropped Clubs	Gain/ Loss Clubs	New Members	Charter Members	Reinstate Members	Transfer Members	Total Member Added	Total Members Dropped	Gain/ Loss Members
2018-2019	0	0	0	70	0	4	3	77	115	-38
2019-2020	1	0	1	61	26	26	4	117	183	-66
2020-2021	0	3	-3	39	0	18	2	59	142	-83
2021-2022	1	2	-1	65	20	3	2	90	157	-67
2022-2023	1	5	-4	138	26	2	1	167	180	-13
Average	1	2	-1	75	14	11	2	102	155	-53









MBR0065 Page 2 of 2 5/10/2024 0:28:43PM